

Android: The Basics Part 1

Allyson Coan Adult Services Librarian acoan@skokielibrary.info

June 23, 2017

What We'll Cover

- Part 1
 - What is Android?
 - The Parts of an Android
 - Getting Around
 - Settings
 - Turn on Wifi
 - Google Now
 - Questions?

- Part 2
 - Questions?
 - Tips and Tricks
 - TBD by you
 - Questions?



What is Android?

PHONES

Google Nexus HTC One Samsung Galaxy Motorola Droid LG Electronics Optimus G

TABLETS

Kindle Fire HDX
Samsung Galaxy Tab
Sony Xperia Z4
Lenovo Yoga Tab
Nexus 9





Be the Together, Not the Same





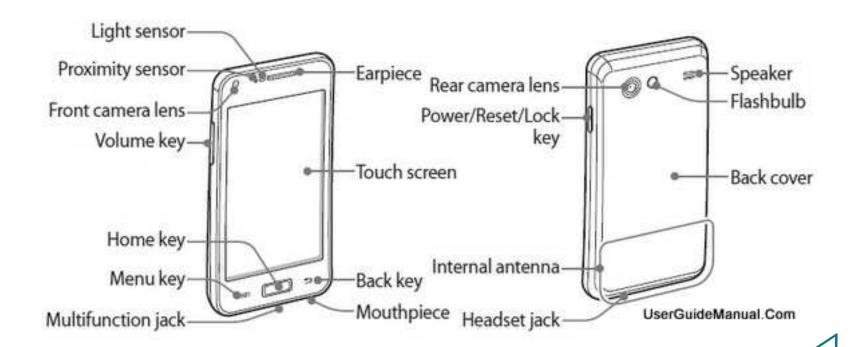








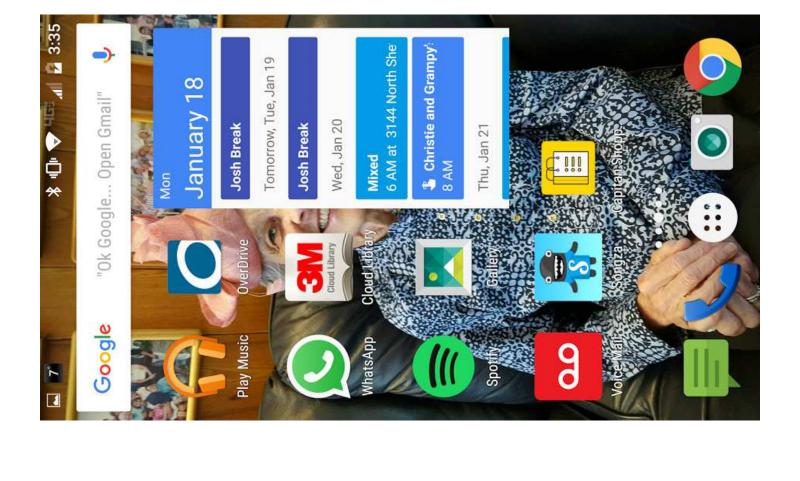
Parts of an Android



Getting Around

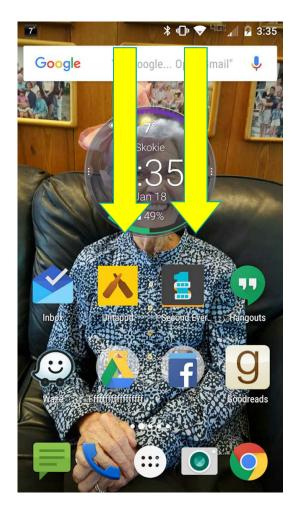


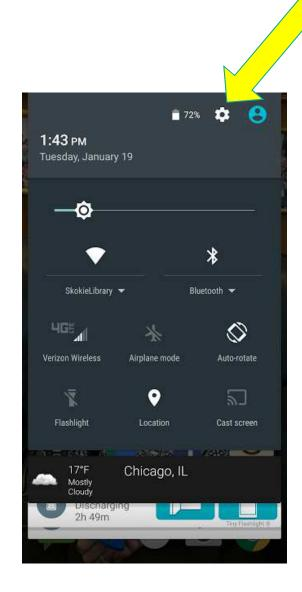






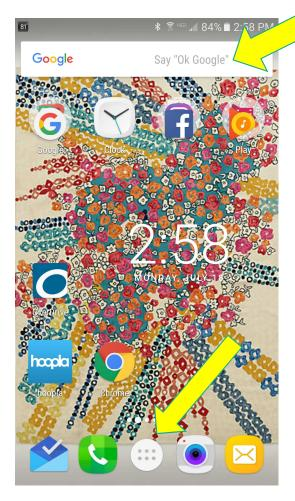
Settings



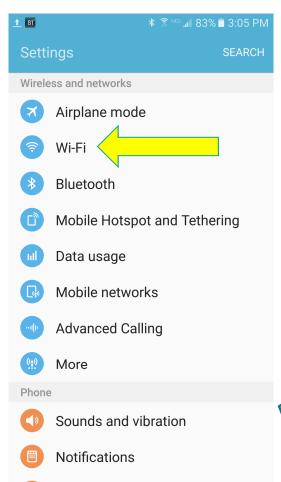




Settings

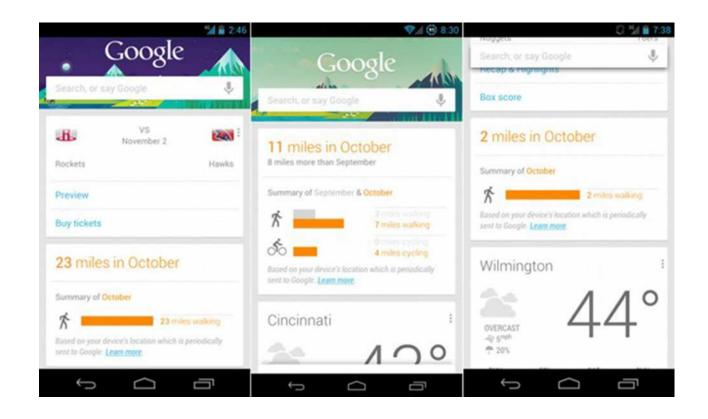








Google Now





How to Enable Google Now Cards

Want to start using Cards? Great! Here's what you have to do.

- Launch the Google app.
- Enable the Google Now feature.
- S Tap the menu button at the top left.
- Select Settings.
- Select Your feed.
- Tap the option called Turn on the feed.
- O Grant Google the necessary permissions.
- When prompted, tap Set Up.
- If prompted, select the Google account you want to use.
- When prompted, tap Yes, I'm In.
- Customize your Card preferences.
- Go back into Settings > Your feed.
- Scroll down to the Get notified about section.
- © Enable/disable the cards according to your needs.



If you ever want to stop using Cards, go back into Settings and disable the feed. It's as simple as that.

Thank You

Want a copy of this presentation? Visit www.skokielibrary.info/handouts where this presentation will be available for four weeks.

